Through hole tap (inch type)

TH-0.8 series

- A chip mounter can be used for this spacer (inch type).
- A spacer can be fit on a PC board just by automatically loading it on the PC board and carrying out reflow.
- It can be fit from the part face, soldering face and the both sides.
- Tape-and-reel has an adsorption film. Please remove by pushing it from the opposite side after reflow.
- The jig for removing adsorption films (Part No.: TH-JIG) is available.
- Material: Brass
- Finish: Tin plating over nickel base
- Rated current:

• Tightening torque:

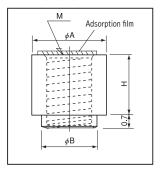
TH-0.8- □ -2-56······3kgf-cm (29.4N-cm) or less

 $TH\text{-}0.8\text{-}\ \square\ \text{-}4\text{-}40\text{-}\cdots\text{-}5\text{kgf-cm}\ (49N\text{-}cm)\ or\ less}(X\text{-}direction)$

3kgf-cm (29.4N-cm) or less (Y-direction)


- Adaptive printed board thickness: t0.8 or over (There is no problem if it is used for other board thickness.)
- Please use the automatic mounter of automatic recognition type.

■ Dimension





■ Example of usage

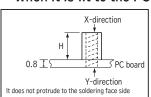


With the adsorption film removed after reflow


■ Part No.

Part No.	А	В	Н	М	quantity per reel
TH-0.8-1.0-2-56	4.5	3.1	1.0	2-56	450 pcs
TH-0.8-1.5-2-56	4.5	3.1	1.5	2-56	450 pcs
TH-0.8-2.0-2-56	4.5	3.1	2.0	2-56	450 pcs
TH-0.8-2.5-2-56	4.5	3.1	2.5	2-56	350 pcs
TH-0.8-3.0-2-56	4.5	3.1	3.0	2-56	350 pcs
TH-0.8-3.5-2-56	4.5	3.1	3.5	2-56	350 pcs
TH-0.8-4.0-2-56	4.5	3.1	4.0	2-56	250 pcs
TH-0.8-4.5-2-56	4.5	3.1	4.5	2-56	250 pcs
TH-0.8-5.0-2-56	4.5	3.1	5.0	2-56	250 pcs
TH-0.8-5.5-2-56	4.5	3.1	5.5	2-56	350 pcs
TH-0.8-6.0-2-56	4.5	3.1	6.0	2-56	350 pcs
TH-0.8-6.5-2-56	4.5	3.1	6.5	2-56	300 pcs
TH-0.8-7.0-2-56	4.5	3.1	7.0	2-56	300 pcs
TH-0.8-7.5-2-56	4.5	3.1	7.5	2-56	300 pcs
TH-0.8-8.0-2-56	4.5	3.1	8.0	2-56	300 pcs
TH-0.8-8.5-2-56	4.5	3.1	8.5	2-56	250 pcs
TH-0.8-9.0-2-56	4.5	3.1	9.0	2-56	250 pcs
TH-0.8-9.5-2-56	4.5	3.1	9.5	2-56	250 pcs
TH-0.8-10-2-56	4.5	3.1	10	2-56	250 pcs
TH-0.8-1.5-4-40	5.0	3.5	1.5	4-40	450 pcs
TH-0.8-2.0-4-40	5.0	3.5	2.0	4-40	450 pcs
TH-0.8-2.5-4-40	5.0	3.5	2.5	4-40	350 pcs
TH-0.8-3.0-4-40	5.0	3.5	3.0	4-40	350 pcs
TH-0.8-3.5-4-40	5.0	3.5	3.5	4-40	350 pcs
TH-0.8-4.0-4-40	5.0	3.5	4.0	4-40	250 pcs
TH-0.8-4.5-4-40	5.0	3.5	4.5	4-40	250 pcs
TH-0.8-5.0-4-40	5.0	3.5	5.0	4-40	250 pcs
TH-0.8-5.5-4-40	5.0	3.5	5.5	4-40	350 pcs
TH-0.8-6.0-4-40	5.0	3.5	6.0	4-40	350 pcs
TH-0.8-6.5-4-40	5.0	3.5	6.5	4-40	300 pcs
TH-0.8-7.0-4-40	5.0	3.5	7.0	4-40	300 pcs
TH-0.8-7.5-4-40	5.0	3.5	7.5	4-40	300 pcs
TH-0.8-8.0-4-40	5.0	3.5	8.0	4-40	300 pcs
TH-0.8-8.5-4-40	5.0	3.5	8.5	4-40	250 pcs
TH-0.8-9.0-4-40	5.0	3.5	9.0	4-40	250 pcs
TH-0.8-9.5-4-40	5.0	3.5	9.5	4-40	250 pcs
TH-0.8-10-4-40	5.0	3.5	10	4-40	250 pcs

■ When it is fit to the PC board

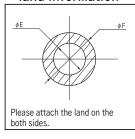


No2-56 P = 0.4536No4-40 P = 0.6350



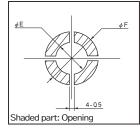
Condition of fitting the panel to the printed board

Recommended land information



■ Recommended metal mask

(Recommended metal mask thickness:150 μ m to 200 μ m)



Part No. E F
TH-0.8- □ -2-56 3.3 5.5
TH-0.8- □ -4-40 3.7 6.0

- ullet If it is bigger than the recommended fitting through hole (ϕ E), the torque to the Y-direction (soldering face side) will be decreased. (As the flow of soldering to the through hole is reduced)
 - To order bulk product

- 100 pieces are included in 1 pack.
- Adsorption films are not put on the bulk products.
- \bullet TH-0.8- \square -2-56 carrier tape is the same as that of the TH-0.8- \square -M2.6
- TH-0.8- \square -4-40 carrier tape is the same as that of the TH-0.8- \square -M3
- ▲ Use of a through hole tap is limited to a through hole board. (It is impossible to use it for a one-sided board and non through hole board.)